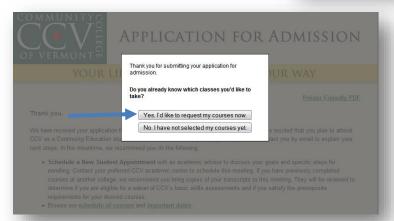


How to Register for Free Digital Training at CCV-Rutland

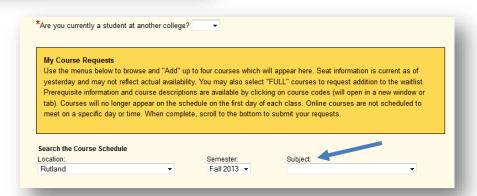
1. Apply online to CCV as a Continuing Education student at https://apply.ccv.edu/ce/





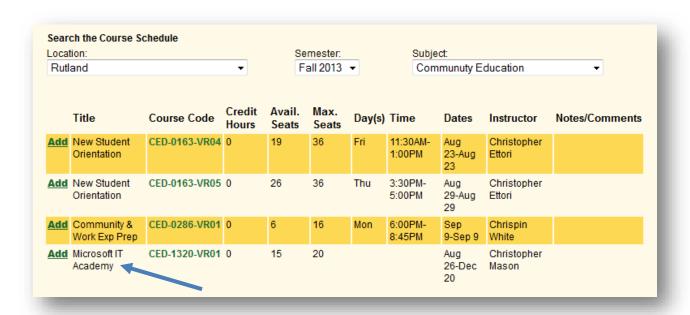
2. At the end of the application process, you will be asked to choose your class. Select, "Yes, I'd like to request my courses now."

3. Select "Community Education" from the dropdown box under the heading titled "Subject."

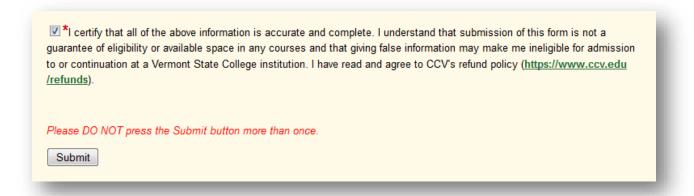




4. Find the title, "Microsoft IT Academy" and click "Add."



5. Finish the application by clicking the checkbox and clicking submit.



- **6.** At this point your application has been sent to the appropriate person at CCV-Rutland. They will contact you (either by phone or email) within 24-48 hours to register you for the class and to schedule an appointment.
- **7.** Your appointment might be one-on-one with an advisor or a workshop in which we will help you through the rest of the process.